






WE NOTICE THE SMALLEST DETAILS.

So you won't have to.





SPEARHEADING THE SOBHA WAY!

Sobha Realty redefines the concept of luxury residential living with a repertoire of real estate projects across Dubai.

With razor-sharp focus on quality and innovation, it has created a plethora of iconic spaces such as extravagant palaces, ornate mosques, cutting edge campuses and ultra-luxurious communities with grand villas and apartments. Pioneering the 'Backward Integration' model in real estate, Sobha Realty employs in-house mastery to create a unique offering of fine living that extends beyond the customer's expectations

Backward Integration. Forward Thinking.

DESIGN

Masterfully conceptualized.

ENGINEERING & CONTRACTING

Scrupulously refined to perfection.

MATERIAL SOURCING

Employing cutting-edge technology for world-class manufacturing.

CRAFTSMANSHIP

Exquisite attention to detail from inception to completion.

QUALITY CONTROL

Establishing a new global standard.

At Sobha, we don't exceed international building standards, we define them





In Dubai's dynamic landscape, Motor City blends cobblestone streets with sleek, modern homes, radiating an irresistible charm with seamless access to Al Qudra Road and Hessa Street. This enclave, close to Dubai Sports City and Al Barsha, bursts with energy, featuring residential towers, commercial spaces, and top-tier healthcare, education, and entertainment facilities such as Dubai Autodrome and First Avenue Mall ensuring all essentials are within reach.

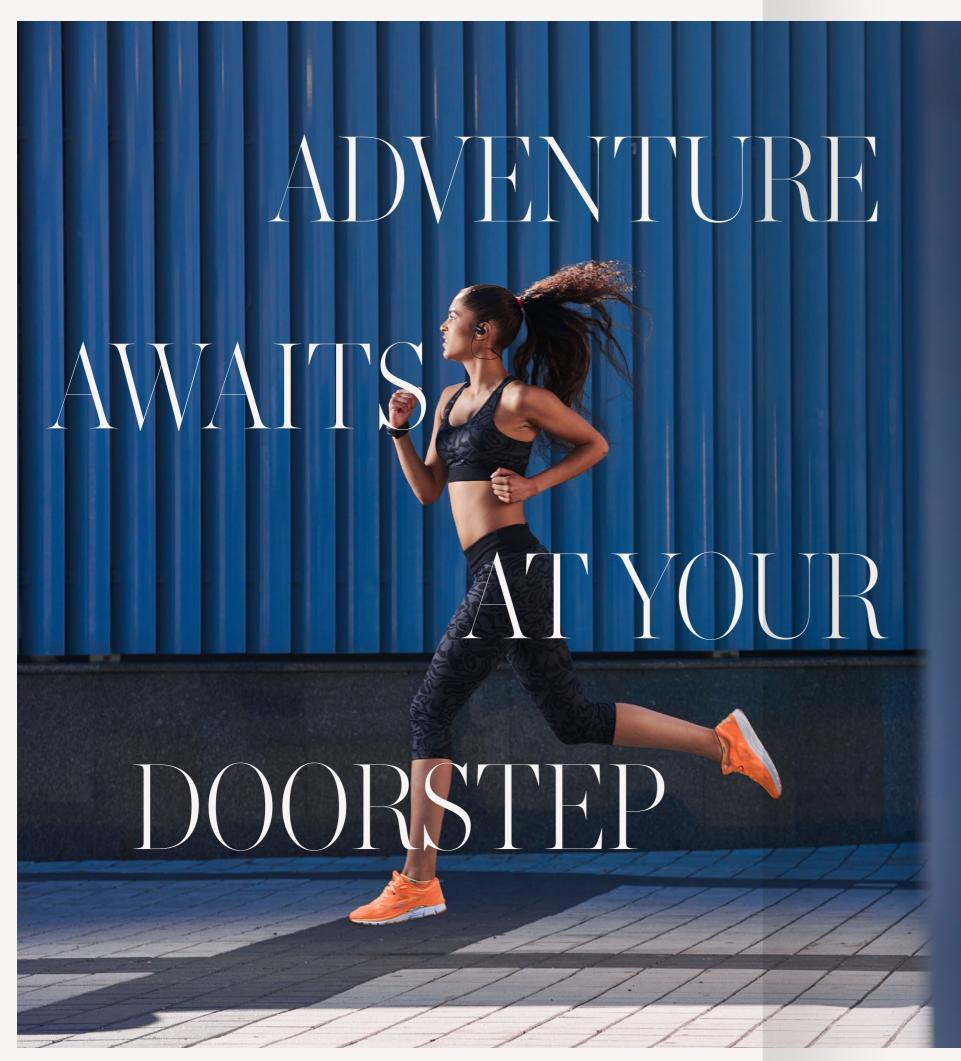


EXERYDAYISA IRVOPPORTE TO EMBRACE Turn curiosity into discovery, ordinary into THE UNKNOWN extraordinary, mundane into magical. With twists & turns, curves & challenges, life is an adventure. What if that lies right at your doorstep?









INTRODUCING



A community that fuels your passions and invigorates you with the high-octane vibrancy of life.

Let the thrill of new experiences drive you towards a vivacious existence.

LIVE BOLDLY. LIVE FULLY.

Let your spirit race towards endless possibilities.

UNIEASH

YOUR

INNER

ATHEE



At Sobha Solis, your like-minded neighbours quickly turn into friends, becoming an integral part of your daily life. Enjoy a variety of vibrant shared spaces, including cozy seating courts, an outdoor cinema, a kids' pool and play area, co-working stations, and a dog park for your furry friends.





BRD'SEYE VIEW OF THE



THRILLING

LIFEBELOW

For the adventurous souls, our indoor racetrack viewing deck and lounge offers an intriguing and immersive experience beckoning the curious.

Here, every evening is an opportunity to unwind, recharge, and submerge yourself in moments of pure bliss.

CURATED Picture yourself under the stars, taking a refreshing dip in the leisure pool or powering through an invigorating swim in the lap pool. For those seeking interactive thrills, our indoor gaming lounge as part of the kids play area FOREVERY transport you to new worlds. PASSION Unwind with a variety of tailored entertainment options.



RETAIL THERAPY


YOURBECK

AND CALL

Discover our iconic clubhouse, where residents and visitors connect and recharge in a vibrant atmosphere. After a day of excitement, unwind in style with exquisite culinary experiences, from restaurants to a bustling plaza.

Whether you seek an elegant dining experience or a quick, flavourful bite, the diverse offerings ensure every palate is catered to.







Wake up to uninterrupted panoramic views of the iconic Dubai skyline, the lush expanse of Dubai Miracle Garden and the ever-thrilling Dubai Autodrome.

Marvel at the breathtaking cityscape that unfolds before you, with every sunrise illuminating the grandeur of these renowned landmarks.

Enjoy the visual feast of vibrant gardens and the exhilarating backdrop of the racetrack, all from the comfort of your serene home.

STUNNING HORIZONS EVERY CURVE



PEEKINTO YOUR MODERN WORLD

This urban sanctuary features a collection of 1, 1.5, 2 and 3-bedroom residences spread across 4 distinct towers all set upon a shared podium exclusive to residents.

Each apartment is designed to offer spacious layouts complemented by large windows and balconies that invite ample natural light and stunning views.




Elevate your fitness routine with cuttingedge equipment akin to that used by Arsenal's elite athletes.

Arsenal Fitness Zone, designed in collaboration with Arsenal, offers a vibrant and dynamic environment where you can push your limits and achieve your fitness goals in style.


Immerse yourself in a space that reflects the high energy and professional standards of Arsenal's training facilities, ensuring every workout is both inspiring and effective.




















PLANS

LOCATION PLAN THE WORLD ISLANDS PALM JUMEIRAH BURJ AL ARAB BURJ KHALIFA AIN DUBAI JUMEIRAH BUR DUBAI UMM SUQEIM SOBHA SOBHA SEAHAVEN S-TOWER SHEIKH ZAYED ROAD SOBHA REALTY METRO STATION THE DUBAI MALL JEBEL ALI AL QUOZ INDUSTRIAL AREA SOBHA DUBAI VERDE INTERNATIONAL AL BARSHA AIRPORT SOBHA AL KHAIL ROAD HARTLAND **DUBALINVESTMENTS** DUBAI CREEK HARBOUR RASHIDIYA PARK NAD AL SHEBA SOBHA MOTOR CITY HARTLAND II **SOBHA SOLIS** SOBHA ONE SOBHA ORBIS SHEIKH MOHAMMED BIN ZAYED ROAD AL MAKTOUM INTERNATIONAL AIRPORT INTERNATIONAL DUBAI SILICON SOBHA OASIS RESERVE

MASTER PLAN





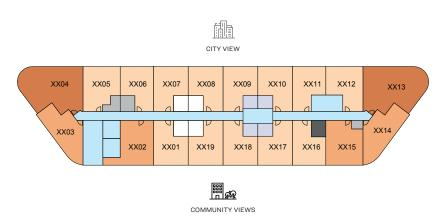
SITE PLAN

FLOOR & UNIT PLANS

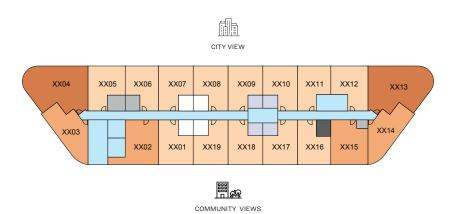
TOWER A







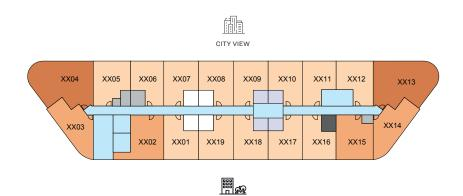
LEVEL - 05-09, 11, 13-19, 21-23



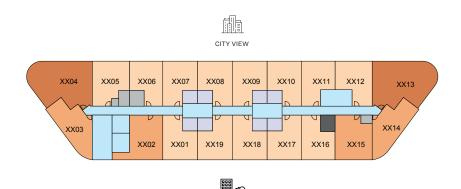
LEVEL - 10 & 20







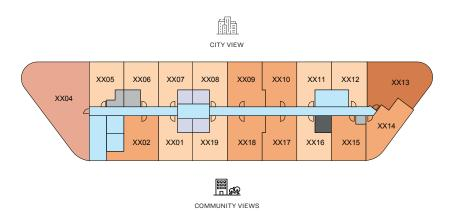
COMMUNITY VIEWS LEVEL - 12



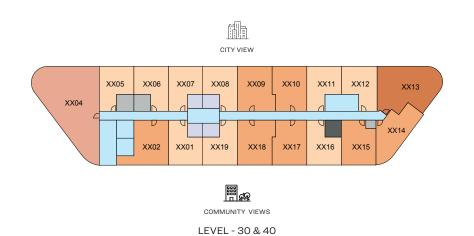
COMMUNITY VIEWS LEVEL - 24

LIFTS 1 BED UNIT 2 BED UNIT CIRCULATION SERVICES 1.5 BED UNIT GARBAGE ROOM





LEVEL - 27-29, 31-35, 37-39, 41-45



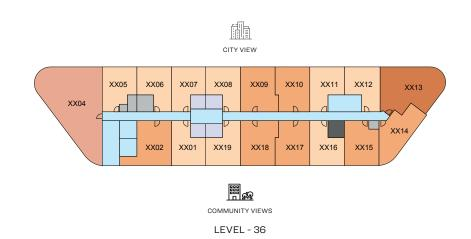
1 BED UNIT 2 BED UNIT CIRCULATION LIFTS

1.5 BED UNIT SERVICES GARBAGE ROOM

FLOOR PLAN LAYOUT

TOWER A - SOBHA SOLIS





1 BED UNIT 2 BED UNIT CIRCULATION LIFTS

1.5 BED UNIT SERVICES GARBAGE ROOM

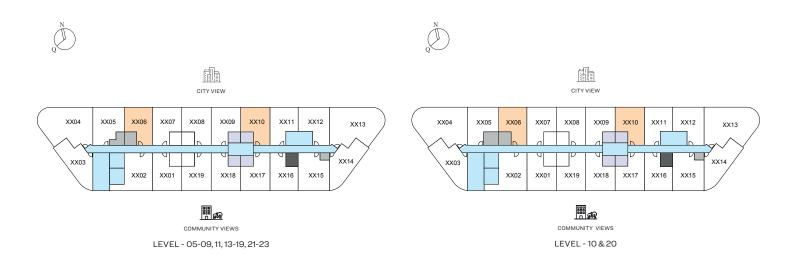
TYPE A (with balcony)

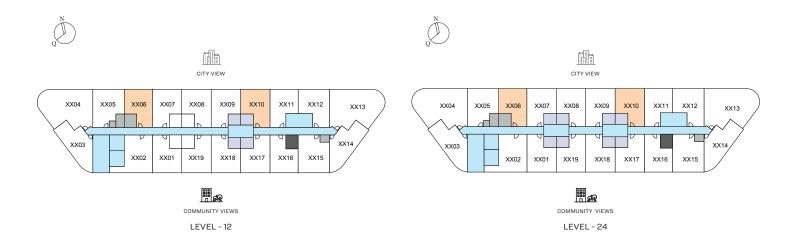
TOTAL SALEABLE AREA

SUITE RANGE = 488.36 SQ.FT. - 492.02 SQ.FT. BALCONY = 54.36 SQ.FT.

TOTAL RANGE = 542.72 SQ.FT. - 546.38 SQ.FT.

UNIT





List of unit numbers with this unit plan:

VIEWS

Community View

A506, A510, A606, A610, A706, A710, A806, A810, A906, A910

City View

A1006, A1010, A1106, A1110, A1206, A1210, A1306, A1310, A1406, A1410, A1506, A1510, A1606, A1610, A1706, A1710, A1806, A1810, A1906, A1910, A2006, A2010, A2106, A2110, A2206, A2210, A2306, A2310, A2406, A2410, A2706, A2806, A2906, A3006, A3106, A3206, A3306, A3406, A3506, A3606, A3706, A3806, A3906, A4006, A4106, A4206, A4306

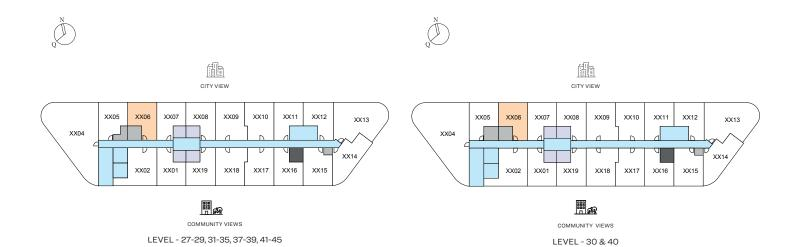
TYPE A (with balcony)

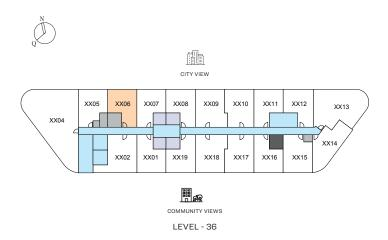
TOTAL SALEABLE AREA

SUITE RANGE = 488.36 SQ.FT. - 492.02 SQ.FT. BALCONY = 54.36 SQ.FT.

TOTAL RANGE = 542.72 SQ.FT. - 546.38 SQ.FT.

UNIT





List of unit numbers with this unit plan:

VIEWS

Community View

A506, A510, A606, A610, A706, A710, A806, A810, A906, A910

City View

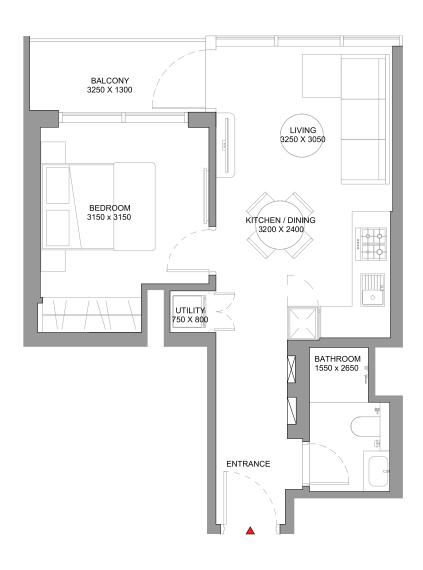
A1006, A1010, A1106, A1110, A1206, A1210, A1306, A1310, A1406, A1410, A1506, A1510, A1606, A1610, A1706, A1710, A1806, A1810, A1906, A1910, A2006, A2010, A2106, A2110, A2206, A2210, A2306, A2310, A2406, A2410, A2706, A2806, A2906, A3006, A3106, A3206, A3306, A3406, A3506, A3606, A3706, A3806, A3906, A4006, A4106, A4206, A4306

TYPE A (with balcony)

TOTAL SALEABLE AREA

SUITE RANGE = 488.36 SQ.FT. - 492.02 SQ.FT. BALCONY = 54.36 SQ.FT.

TOTAL RANGE = 542.72 SQ.FT. - 546.38 SQ.FT.



List of unit numbers with this unit plan:

VIEWS

Community View

A506, A510, A606, A610, A706, A710, A806, A810, A906, A910

City Viev

A1006, A1010, A1106, A1110, A1206, A1210, A1306, A1310, A1406, A1410, A1506, A1510, A1606, A1610, A1706, A1710, A1806, A1810, A1906, A1910, A2006, A2010, A2106, A2110, A2206, A2210, A2306, A2310, A2406, A2410, A2706, A2806, A2906, A3006, A3106, A3206, A3306, A3406, A3506, A3606, A3706, A3806, A3906, A4006, A4106, A4206, A4306

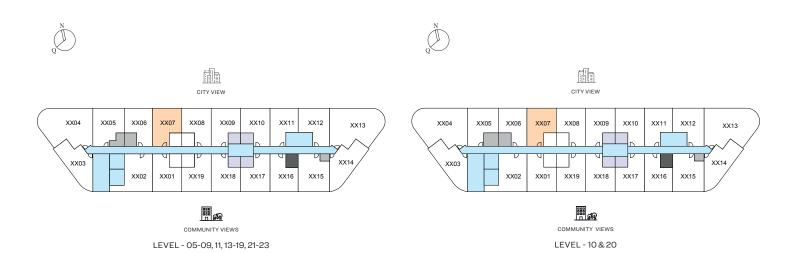


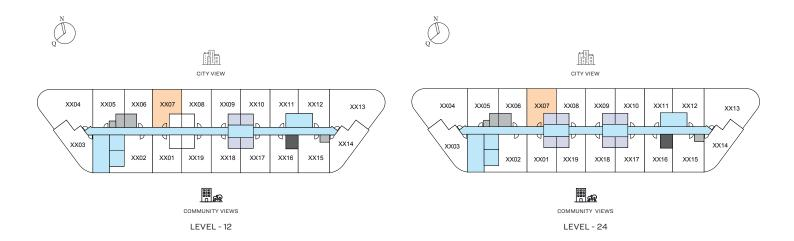
TYPE A - VARIANT 1 (with balcony)

TOTAL SALEABLE AREA

SUITE = 492.02 SQ.FT. BALCONY = 54.36 SQ.FT. TOTAL = 546.38 SQ.FT.

UNIT





List of unit numbers with this unit plan:

VIEWS

Community View

A507, A607, A707, A807, A907

City Viev

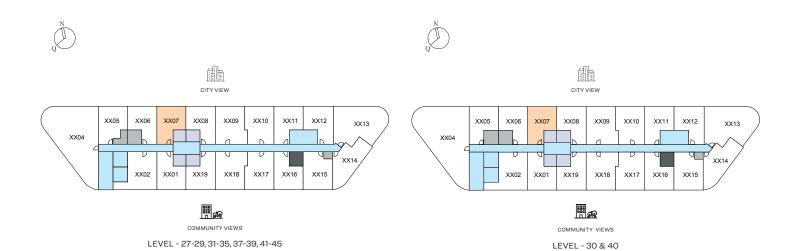
A1007, A1107, A1207, A1307, A1407, A1507, A1607, A1707, A1807, A1907, A2007, A2107, A2207, A2307, A2407, A2707, A2807, A2907, A3007, A3107, A3207, A3307, A3407, A3507, A3607, A3707, A3807, A3907, A4007, A4107, A4207, A4307

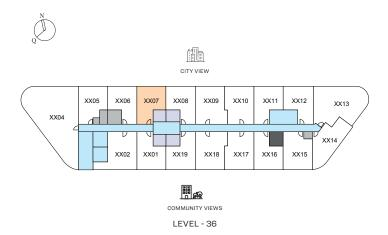
TYPE A - VARIANT 1 (with balcony)

TOTAL SALEABLE AREA

SUITE = 492.02 SQ.FT. BALCONY = 54.36 SQ.FT. TOTAL = 546.38 SQ.FT.

UNIT





List of unit numbers with this unit plan:

VIEWS

Community View

A507, A607, A707, A807, A907

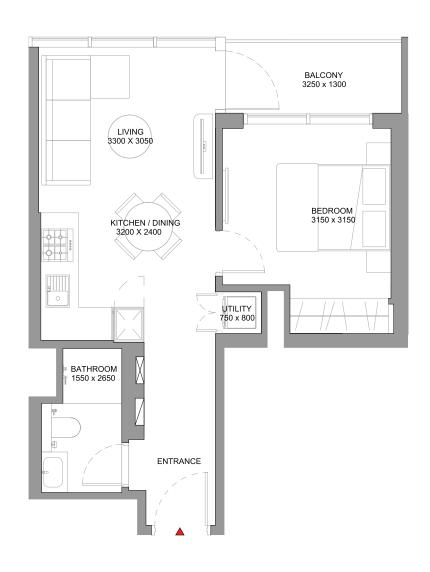
City Viev

A1007, A1107, A1207, A1307, A1407, A1507, A1607, A1707, A1807, A1907, A2007, A2107, A2207, A2307, A2407, A2707, A2807, A2907, A3007, A3107, A3207, A3307, A3407, A3507, A3607, A3707, A3807, A3907, A4007, A4107, A4207, A4307

TYPE A - VARIANT 1 (with balcony)

TOTAL SALEABLE AREA

SUITE = 492.02 SQ.FT. BALCONY = 54.36 SQ.FT. TOTAL = 546.38 SQ.FT.



List of unit numbers with this unit plan:

VIEWS

Community View

A507, A607, A707, A807, A907

City Viev

A1007, A1107, A1207, A1307, A1407, A1507, A1607, A1707, A1807, A1907, A2007, A2107, A2207, A2307, A2407, A2707, A2807, A2907, A3007, A3107, A3207, A3307, A3407, A3507, A3607, A3707, A3807, A3907, A4007, A4107, A4207, A4307, A4307, A4407, A4407,



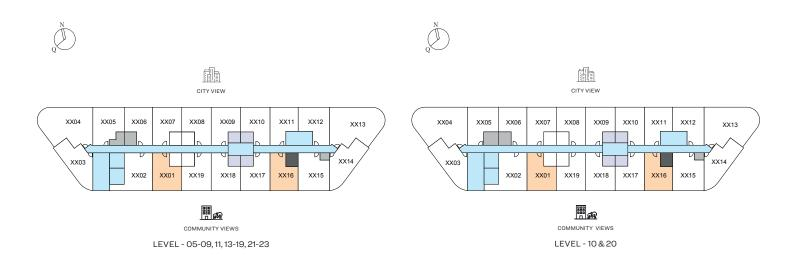
TYPE A - VARIANT 2 (with balcony)

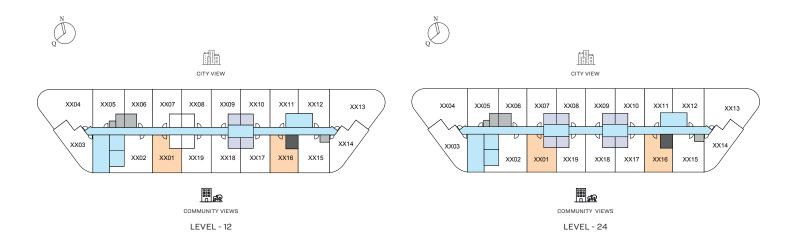
TOTAL SALEABLE AREA

SUITE RANGE = 492.02 SQ.FT. - 495.14 SQ.FT. BALCONY = 54.36 SQ.FT.

TOTAL RANGE = 546.38 SQ.FT. - 549.50 SQ.FT.

UNIT





List of unit numbers with this unit plan:

VIEWS

Community View

A501, A516, A601, A616, A701, A716, A801, A816, A901, A916, A1001, A1016, A1101, A1116, A1201, A1216, A1301, A1316, A1401, A1416, A1501, A1516, A1601, A1616, A1701, A1716, A1801, A1816, A1901, A1916, A2001, A2016, A2101, A2116, A2201, A2216, A2301, A2316, A2401, A2416, A2701, A2716, A2801, A2816, A2901, A2916, A3001, A3016, A3101, A3116, A3201, A3216, A3301, A3316, A3401, A3416, A3501, A3516, A3601, A3616, A3701, A3716, A3801, A3816, A3901, A3916, A4001, A4016, A4101, A4116, A4201, A4216, A4301, A4316

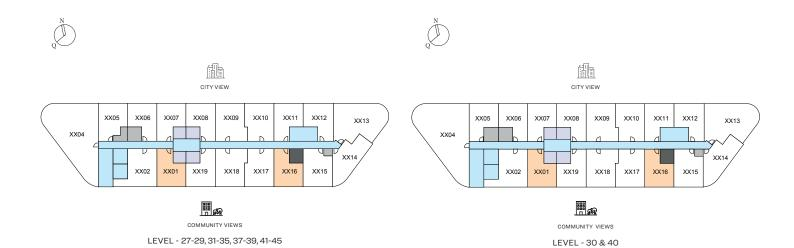
TYPE A - VARIANT 2 (with balcony)

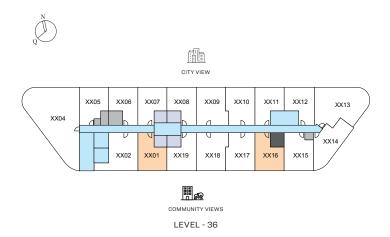
TOTAL SALEABLE AREA

SUITE RANGE = 492.02 SQ.FT. - 495.14 SQ.FT. BALCONY = 54.36 SQ.FT.

TOTAL RANGE = 546.38 SQ.FT. - 549.50 SQ.FT.

UNIT





List of unit numbers with this unit plan:

VIEWS

Community View

A501, A516, A601, A616, A701, A716, A801, A816, A901, A916, A1001, A1016, A1101, A1116, A1201, A1216, A1301, A1316, A1401, A1416, A1501, A1516, A1601, A1616, A1701, A1716, A1801, A1816, A1901, A1916, A2001, A2016, A2101, A2116, A2201, A2216, A2301, A2316, A2401, A2416, A2701, A2716, A2801, A2816, A2901, A2916, A3001, A3016, A3101, A3116, A3201, A3216, A3301, A3316, A3401, A3416, A3501, A3516, A3601, A3616, A3701, A3716, A3801, A3816, A3901, A3916, A4001, A4016, A4101, A4116, A4201, A4216, A4301, A4316

TYPE A - VARIANT 2 (with balcony)

TOTAL SALEABLE AREA

SUITE RANGE = 492.02 SQ.FT. - 495.14 SQ.FT. BALCONY = 54.36 SQ.FT.

TOTAL RANGE = 546.38 SQ.FT. - 549.50 SQ.FT.





List of unit numbers with this unit plan:

VIEWS

Community View

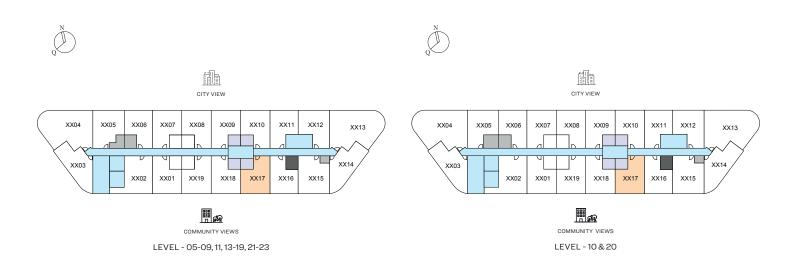
A501, A516, A601, A616, A701, A716, A801, A816, A901, A916, A1001, A1016, A1101, A1116, A1201, A1216, A1301, A1316, A1401, A1416, A1501, A1516, A1601, A1616, A1701, A1716, A1801, A1816, A1901, A1916, A2001, A2016, A2101, A2116, A2201, A2216, A2301, A2316, A2401, A2416, A2701, A2716, A2801, A2816, A2901, A2916, A3001, A3016, A3101, A3116, A3201, A3216, A3301, A3316, A3401, A3416, A3501, A3516, A3601, A3616, A3701, A3716, A3801, A3816, A3901, A3916, A4001, A4016, A4101, A4116, A4201, A4216, A4301, A4316

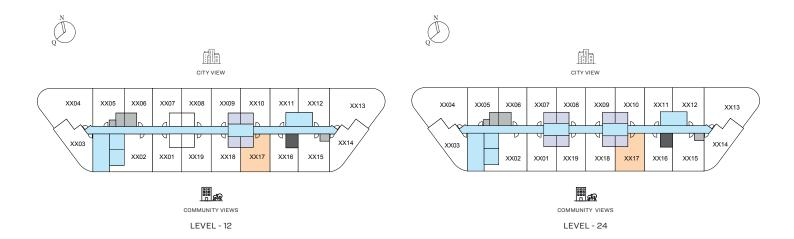
TYPE A - VARIANT 3 (with balcony)

TOTAL SALEABLE AREA

SUITE = 491.91 SQ.FT. BALCONY = 54.36 SQ.FT. TOTAL = 546.27 SQ.FT.

UNIT





List of unit numbers with this unit plan:

VIEWS

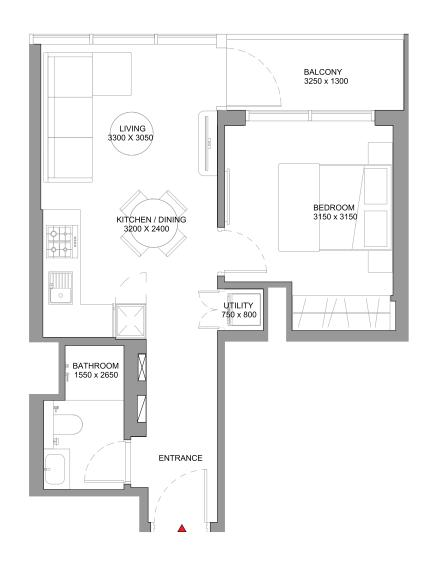
Community View

A517, A617, A717, A817, A917, A1017, A1117, A1217, A1317, A1417, A1517, A1617, A1717, A1817, A1917, A2017, A2117, A2217, A2317, A2417, A2417

TYPE A - VARIANT 3 (with balcony)

TOTAL SALEABLE AREA

SUITE = 491.91 SQ.FT. BALCONY = 54.36 SQ.FT. TOTAL = 546.27 SQ.FT.





List of unit numbers with this unit plan:

VIEWS

Community View

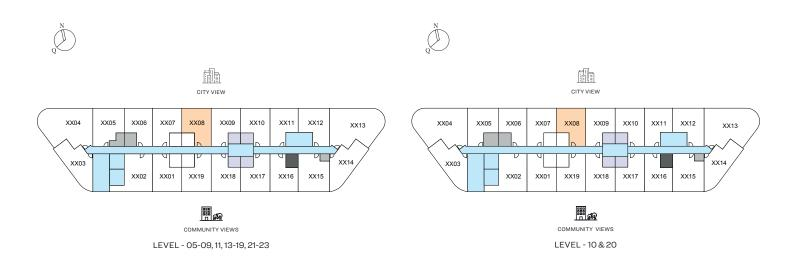
A517, A617, A717, A817, A917, A1017, A1117, A1217, A1317, A1417, A1517, A1617, A1717, A1817, A1917, A2017, A2117, A2217, A2317, A2417, A2417

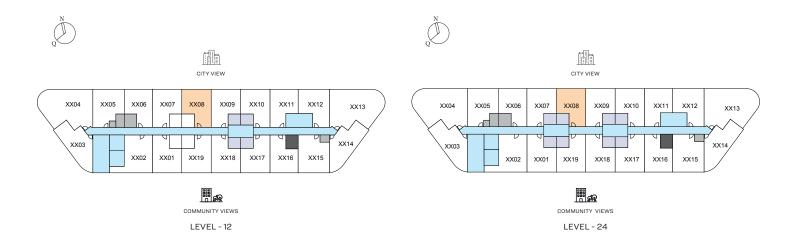
TYPE A - VARIANT 4 (with balcony)

TOTAL SALEABLE AREA

SUITE = 491.48 SQ.FT. BALCONY = 54.36 SQ.FT. TOTAL = 545.84 SQ.FT.

UNIT





List of unit numbers with this unit plan:

VIEWS

Community View

A508, A608, A708, A808, A908

City Viev

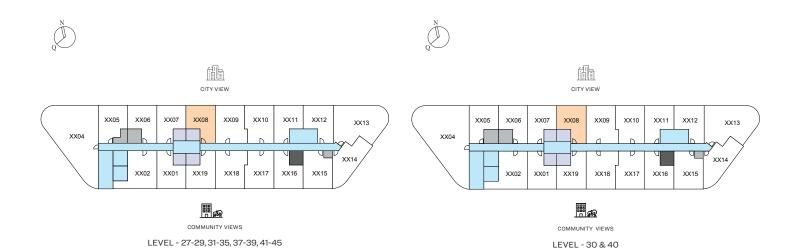
A1008, A1108, A1208, A1308, A1408, A1508, A1608, A1708, A1808, A1908, A2008, A2108, A2208, A2308, A2408, A2708, A2808, A2908, A3008, A3108, A3208, A3308, A3408, A3508, A3608, A3708, A3808, A3908, A4008, A4108, A4208, A4308

TYPE A - VARIANT 4 (with balcony)

TOTAL SALEABLE AREA

SUITE = 491.48 SQ.FT. BALCONY = 54.36 SQ.FT. TOTAL = 545.84 SQ.FT.





M XX05 XX06 XX07 XX08 XX09 XX10 XX11 XX12 XX13 XX04 ΔП XX14 XX02 XX01 XX19 XX18 XX17 XX16 XX15 LEVEL - 36

List of unit numbers with this unit plan:

VIEWS

Community View

A508, A608, A708, A808, A908

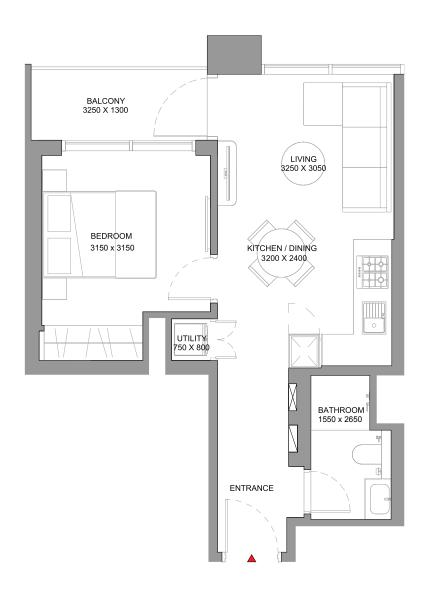
City Viev

A1008, A1108, A1208, A1308, A1408, A1508, A1608, A1708, A1808, A1908, A2008, A2108, A2208, A2308, A2408, A2708, A2808, A2908, A3008, A3108, A3208, A3308, A3408, A3508, A3608, A3708, A3808, A3908, A4008, A4108, A4208, A4308

TYPE A - VARIANT 4 (with balcony)

TOTAL SALEABLE AREA

SUITE = 491.48 SQ.FT. BALCONY = 54.36 SQ.FT. TOTAL = 545.84 SQ.FT.



List of unit numbers with this unit plan:

VIEWS

Community View

A508, A608, A708, A808, A908

City View

A1008, A1108, A1208, A1308, A1408, A1508, A1608, A1708, A1808, A1908, A2008, A2108, A2208, A2308, A2408, A2708, A2808, A2908, A3008, A3108, A3208, A3308, A3408, A3508, A3608, A3708, A3808, A3908, A4008, A4108, A4208, A4308

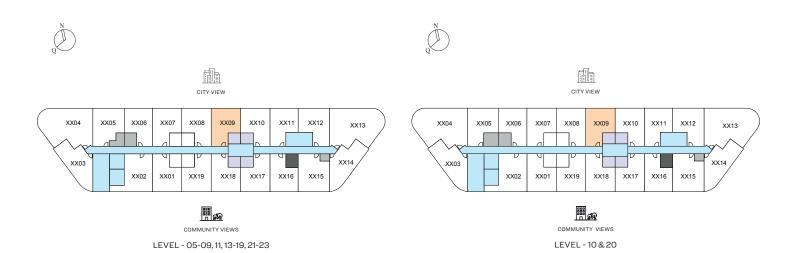


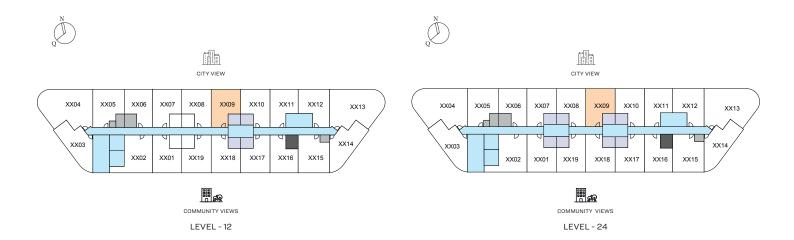
TYPE A - VARIANT 5 (with balcony)

TOTAL SALEABLE AREA

SUITE = 491.48 SQ.FT. BALCONY = 54.36 SQ.FT. TOTAL = 545.84 SQ.FT.

UNIT





List of unit numbers with this unit plan:

VIEWS

Community View A509, A609, A709, A809, A909

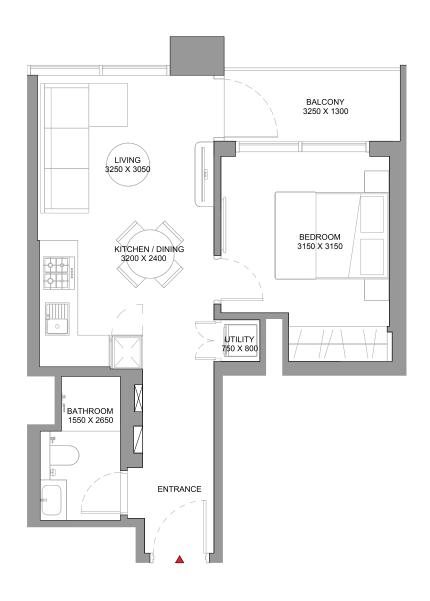
City View

A1009, A1109, A1209, A1309, A1409, A1509, A1609, A1709, A1809, A1909, A2009, A2109, A2209, A2309, A2409

TYPE A - VARIANT 5 (with balcony)

TOTAL SALEABLE AREA

SUITE = 491.48 SQ.FT. BALCONY = 54.36 SQ.FT. TOTAL = 545.84 SQ.FT.



List of unit numbers with this unit plan:

VIEWS

Community View A509, A609, A709, A809, A909

City View

A1009, A1109, A1209, A1309, A1409, A1509, A1609, A1709, A1809, A1909, A2009, A2109, A2209, A2309, A2409

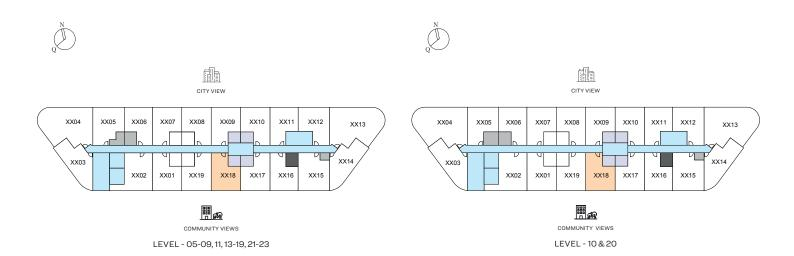


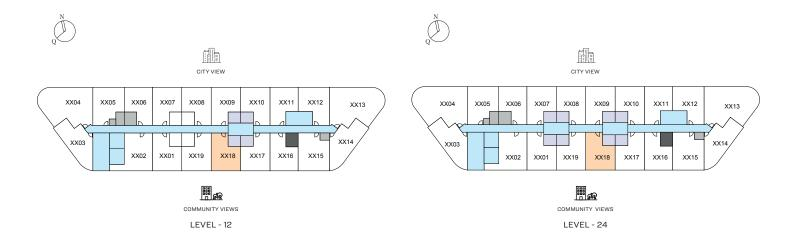
TYPE A - VARIANT 6 (with balcony)

TOTAL SALEABLE AREA

SUITE = 491.48 SQ.FT. BALCONY = 54.36 SQ.FT. TOTAL = 545.84 SQ.FT.

UNIT





List of unit numbers with this unit plan:

VIEWS

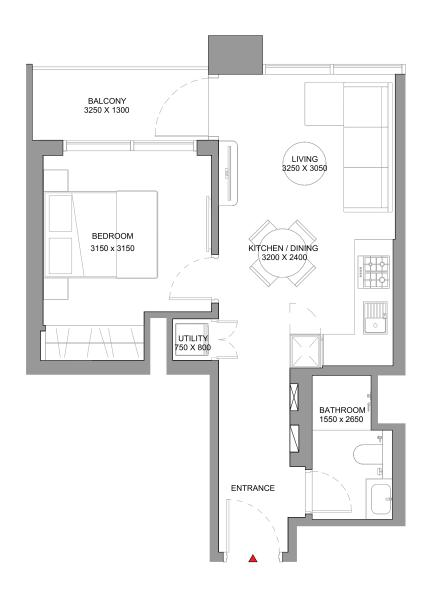
Community View

A518, A618, A718, A818, A918, A1018, A1118, A1218, A1318, A1418, A1518, A1618, A1718, A1818, A1918, A2018, A2118, A2218, A2318, A2418

TYPE A - VARIANT 6 (with balcony)

TOTAL SALEABLE AREA

SUITE = 491.48 SQ.FT. BALCONY = 54.36 SQ.FT. TOTAL = 545.84 SQ.FT.





List of unit numbers with this unit plan:

VIEWS

Community View

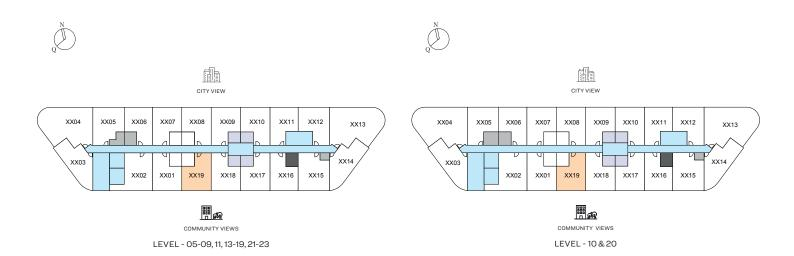
A518, A618, A718, A818, A918, A1018, A1118, A1218, A1318, A1418, A1518, A1618, A1718, A1818, A1918, A2018, A2118, A2218, A2318, A2418

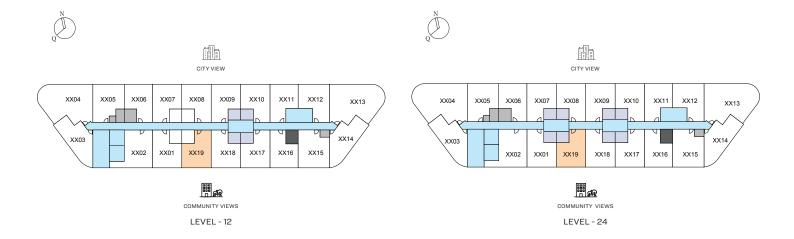
TYPE A - VARIANT 7 (with balcony)

TOTAL SALEABLE AREA

SUITE = 491.48 SQ.FT. BALCONY = 54.36 SQ.FT. TOTAL = 545.84 SQ.FT.

UNIT





List of unit numbers with this unit plan:

VIEWS

Community View

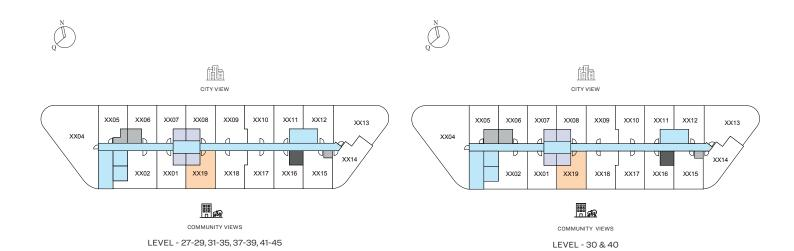
A519, A619, A719, A819, A919, A1019, A1119, A1219, A1319, A1419, A1519, A1619, A1719, A1819, A1919, A2019, A2119, A2219, A2319, A2419, A2719, A2819, A2919, A3019, A3119, A3219, A3319, A3419, A3519, A3619, A3719, A3819, A3919, A4019, A4119, A4219, A4319

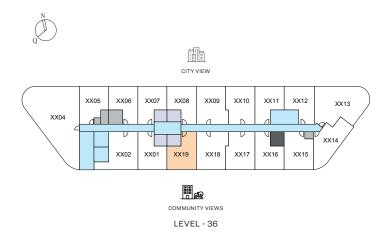
TYPE A - VARIANT 7 (with balcony)

TOTAL SALEABLE AREA

SUITE = 491.48 SQ.FT. BALCONY = 54.36 SQ.FT. TOTAL = 545.84 SQ.FT.

UNIT





List of unit numbers with this unit plan:

VIEWS

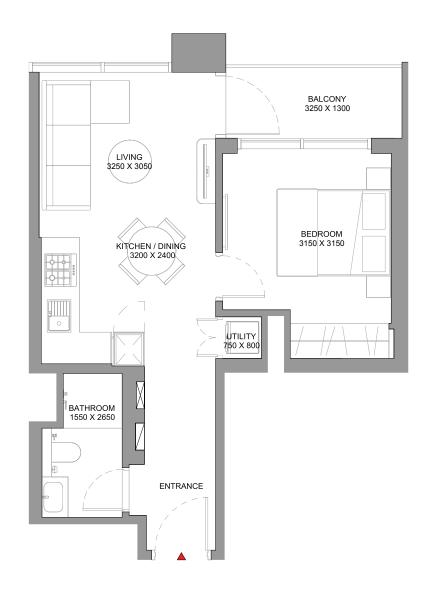
Community View

A519, A619, A719, A819, A919, A1019, A1119, A1219, A1319, A1419, A1519, A1619, A1719, A1819, A1919, A2019, A2119, A2219, A2319, A2419, A2719, A2819, A2919, A3019, A3119, A3219, A3319, A3419, A3519, A3619, A3719, A3819, A3919, A4019, A4119, A4219, A4319

TYPE A - VARIANT 7 (with balcony)

TOTAL SALEABLE AREA

SUITE = 491.48 SQ.FT. BALCONY = 54.36 SQ.FT. TOTAL = 545.84 SQ.FT.





List of unit numbers with this unit plan:

VIEWS

Community View

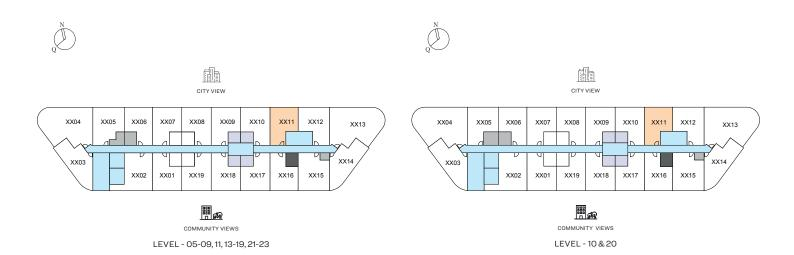
A519, A619, A719, A819, A919, A1019, A1119, A1219, A1319, A1419, A1519, A1619, A1719, A1819, A1919, A2019, A2119, A2219, A2319, A2419, A2719, A2819, A2919, A3019, A3119, A3219, A3319, A3419, A3519, A3619, A3719, A3819, A3919, A4019, A4119, A4219, A4319

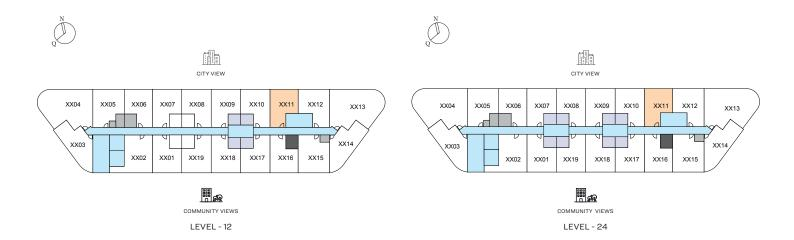
TYPE B (with balcony)

TOTAL SALEABLE AREA

SUITE = 481.47 SQ.FT. BALCONY = 54.36 SQ.FT. TOTAL = 535.83 SQ.FT.

UNIT





List of unit numbers with this unit plan:

VIEWS

Community View A511, A611, A711, A811, A911

City View

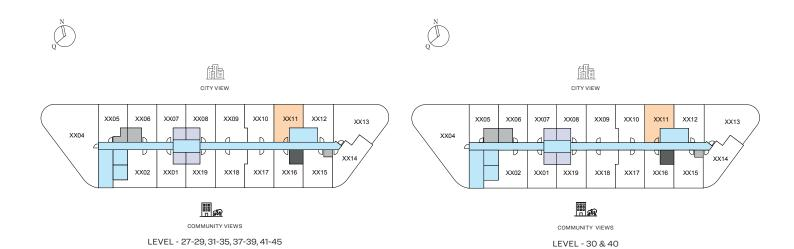
A1011, A1111, A1211, A1311, A1411, A1511, A1611, A1711, A1811, A1911, A2011, A2111, A2211, A2311, A2411, A2711, A2811, A2911, A3011, A3111, A3211, A3311, A3411, A3511, A3611, A3711, A3811, A3911, A4011, A4111, A4211, A4311

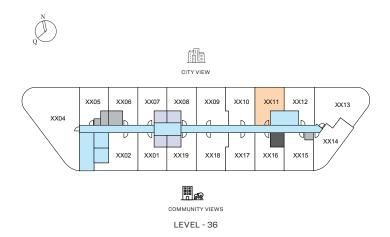
TYPE B (with balcony)

TOTAL SALEABLE AREA

SUITE = 481.47 SQ.FT. BALCONY = 54.36 SQ.FT. TOTAL = 535.83 SQ.FT.

UNIT





List of unit numbers with this unit plan:

VIEWS

Community View A511, A611, A711, A811, A911

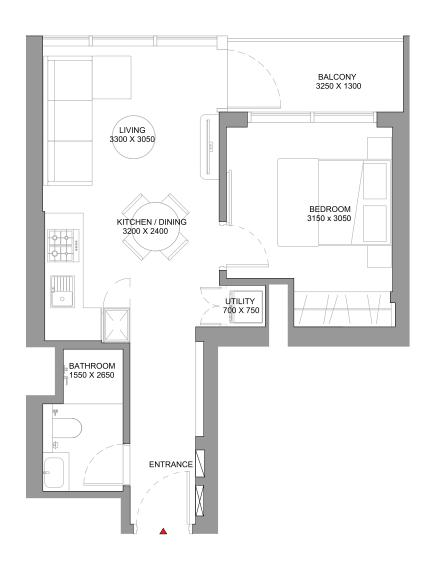
City View

A1011, A1111, A1211, A1311, A1411, A1511, A1611, A1711, A1811, A1911, A2011, A2111, A2211, A2311, A2411, A2711, A2811, A2911, A3011, A3111, A3211, A3311, A3411, A3511, A3611, A3711, A3811, A3911, A4011, A4111, A4211, A4311

TYPE B (with balcony)

TOTAL SALEABLE AREA

SUITE = 481.47 SQ.FT. BALCONY = 54.36 SQ.FT. TOTAL = 535.83 SQ.FT.



List of unit numbers with this unit plan:

VIEWS

Community View A511, A611, A711, A811, A911

City View

A1011, A1111, A1211, A1311, A1411, A1511, A1611, A1711, A1811, A1911, A2011, A2111, A2211, A2311, A2411, A2711, A2811, A2911, A3011, A3111, A3211, A3311, A3411, A3511, A3611, A3711, A3811, A3911, A4011, A4111, A4211, A4311

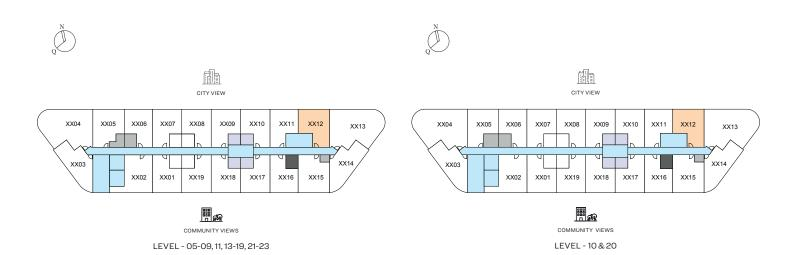


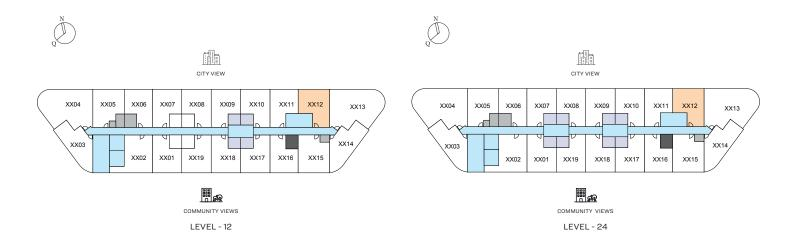
TYPE B - VARIANT 1 (with balcony)

TOTAL SALEABLE AREA

SUITE = 484.05 SQ.FT. BALCONY = 54.36 SQ.FT. TOTAL = 538.41 SQ.FT.







List of unit numbers with this unit plan:

VIEWS

Community View

A512, A612, A712, A812, A912

City View

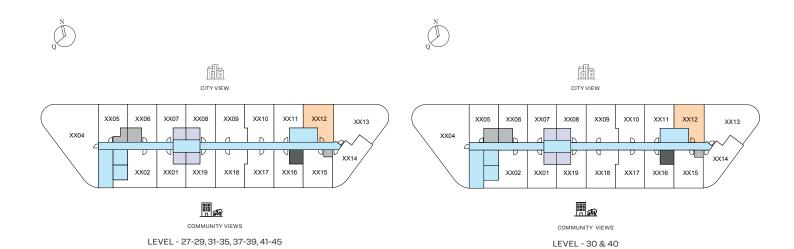
A1012, A1112, A1212, A1312, A1412, A1512, A1612, A1712, A1812, A1912, A2012, A2112, A2212, A2312, A2412, A2712, A2812, A2912, A3012, A3112, A3212, A3312, A3412, A3512, A3612, A3712, A3812, A3912, A4012, A4112, A4212, A4312

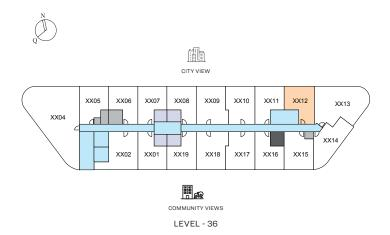
TYPE B - VARIANT 1 (with balcony)

TOTAL SALEABLE AREA

SUITE = 484.05 SQ.FT. BALCONY = 54.36 SQ.FT. TOTAL = 538.41 SQ.FT.

UNIT





List of unit numbers with this unit plan:

VIEWS

Community View

A512, A612, A712, A812, A912

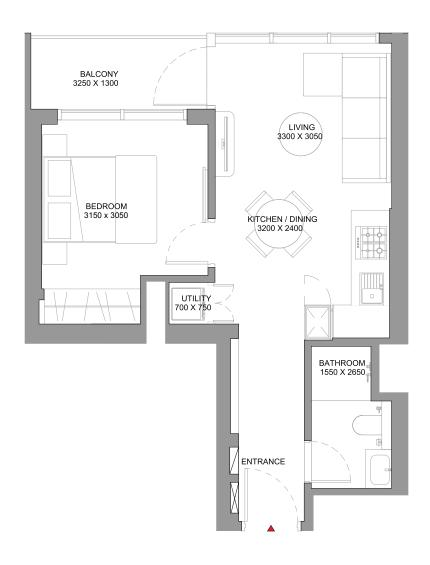
City View

A1012, A1112, A1212, A1312, A1412, A1512, A1612, A1712, A1812, A1912, A2012, A2112, A2212, A2312, A2412, A2712, A2812, A2912, A3012, A3112, A3212, A3312, A3412, A3512, A3612, A3712, A3812, A3912, A4012, A4112, A4212, A4312

TYPE B - VARIANT 1 (with balcony)

TOTAL SALEABLE AREA

SUITE = 484.05 SQ.FT. BALCONY = 54.36 SQ.FT. TOTAL = 538.41 SQ.FT.



List of unit numbers with this unit plan:

VIEWS

Community View

A512, A612, A712, A812, A912

City View

A1012, A1112, A1212, A1312, A1412, A1512, A1612, A1712, A1812, A1912, A2012, A2112, A2212, A2312, A2412, A2712, A2812, A2912, A3012, A3112, A3212, A3312, A3412, A3512, A3612, A3712, A3812, A3912, A4012, A4112, A4212, A4312

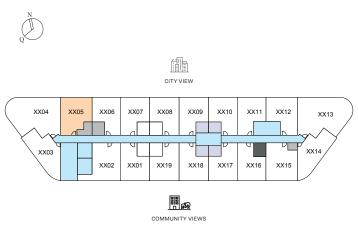


TYPE C (with study room + balcony)

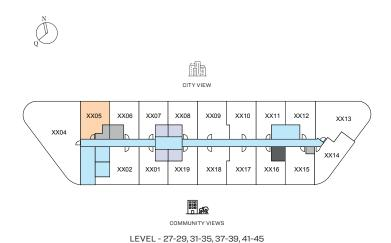
TOTAL SALEABLE AREA

SUITE = 521.94 SQ.FT. BALCONY = 54.36 SQ.FT. TOTAL = 576.3 SQ.FT.

UNIT



LEVEL - 05-09, 11, 13-19, 21-23



List of unit numbers with this unit plan:

VIEWS

Community View

A505, A605, A705, A805, A905

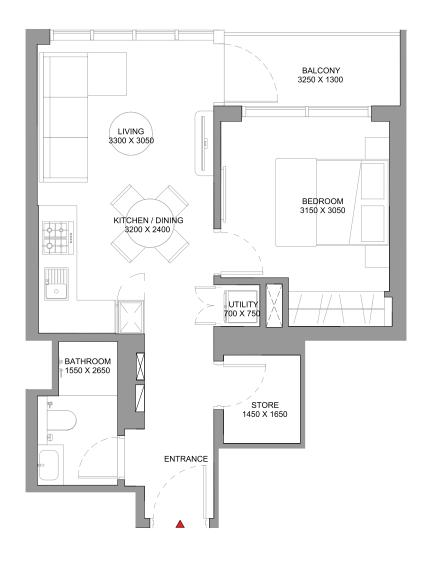
City View

A1105, A1305, A1405, A1505, A1605, A1705, A1805, A1905, A2105, A2205, A2205, A2305, A2805, A2805, A2905, A3105, A3205, A3305, A3405, A3505, A3705, A3805, A3905, A4105, A4205, A4305

TYPE C (with study room + balcony)

TOTAL SALEABLE AREA

SUITE = 521.94 SQ.FT. BALCONY = 54.36 SQ.FT. TOTAL = 576.3 SQ.FT.





VIEWS

Community View

A505, A605, A705, A805, A905

City View

A1105, A1305, A1405, A1505, A1605, A1705, A1805, A1905, A2105, A2205, A2305, A2705, A2805, A2905, A3105, A3205, A3305, A3405, A3505, A3705, A3805, A3905, A4105, A4205, A4305

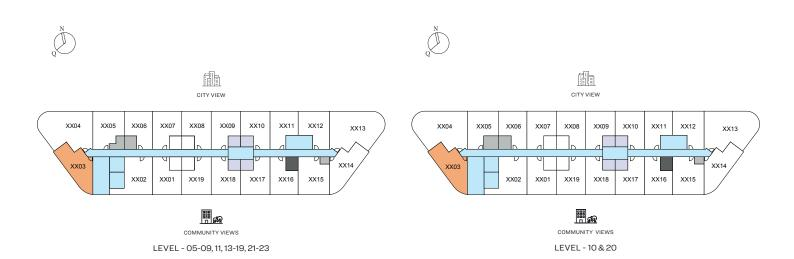


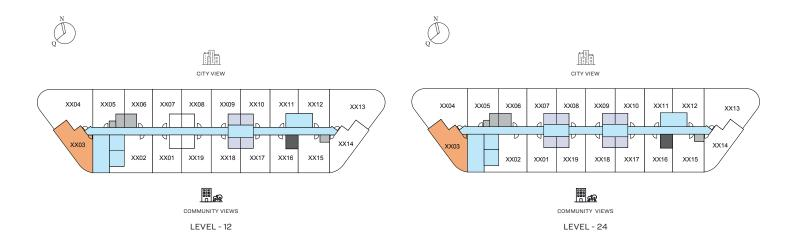
TYPE A (with study room + balcony)

TOTAL SALEABLE AREA

SUITE = 612.14 SQ.FT. BALCONY = 64.37 SQ.FT. TOTAL = 676.51 SQ.FT.







List of unit numbers with this unit plan:

VIEWS

Community View A503, A603, A703, A803, A903

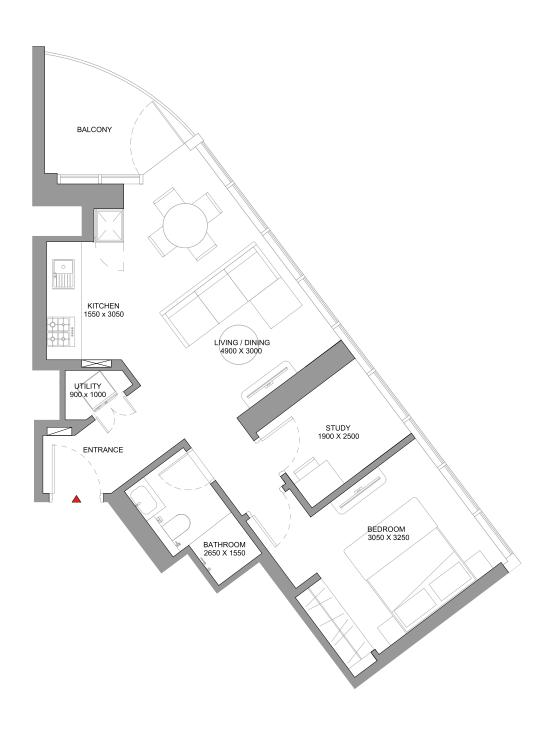
Sports City, Community View

A1003, A1103, A1203, A1303, A1403, A1503, A1603, A1703, A1803, A1903, A2003, A2103, A2203, A2303, A2403

TYPE A (with study room + balcony)

TOTAL SALEABLE AREA

SUITE = 612.14 SQ.FT. BALCONY = 64.37 SQ.FT. TOTAL = 676.51 SQ.FT.



List of unit numbers with this unit plan:

VIEWS

Community View A503, A603, A703, A803, A903

Sports City, Community View

A1003, A1103, A1203, A1303, A1403, A1503, A1603, A1703, A1803, A1903, A2003, A2103, A2203, A2303, A2403

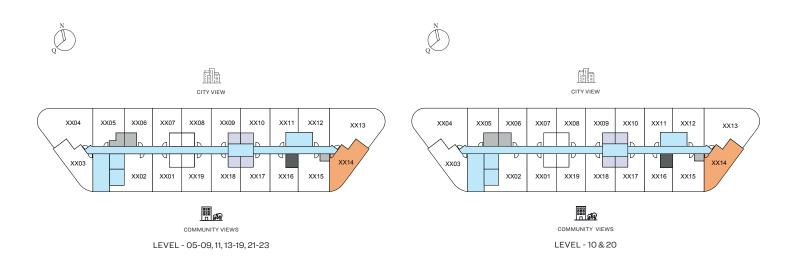


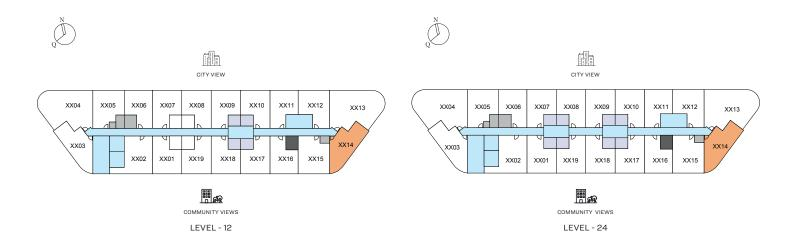
TYPE A - VARIANT 1 (with study room + balcony)

TOTAL SALEABLE AREA

SUITE = 609.99 SQ.FT. BALCONY = 64.58 SQ.FT. TOTAL = 674.57 SQ.FT.







List of unit numbers with this unit plan:

VIEWS

Community View, Amenity View

A514, A614, A714, A814, A914, A1014, A1114, A1214, A1314, A1414, A1514, A1614, A1714, A1814, A1914, A2014, A2114, A2214, A2314, A2414

Community View

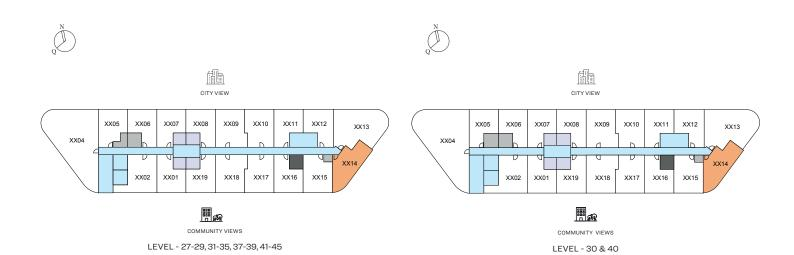
A2714, A2814, A2914, A3014, A3114, A3214, A3314, A3414, A3514, A3614, A3714, A3814, A3914, A4014, A4114, A4214, A4314

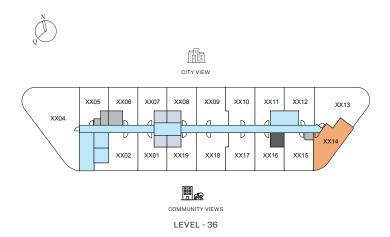
TYPE A - VARIANT 1 (with study room + balcony)

TOTAL SALEABLE AREA

SUITE = 609.99 SQ.FT. BALCONY = 64.58 SQ.FT. TOTAL = 674.57 SQ.FT.







List of unit numbers with this unit plan:

VIEWS

Community View, Amenity View

A514, A614, A714, A814, A914, A1014, A1114, A1214, A1314, A1414, A1514, A1614, A1714, A1814, A1914, A2014, A2114, A2214, A2314, A2414

Community View

A2714, A2814, A2914, A3014, A3114, A3214, A3314, A3414, A3514, A3614, A3714, A3814, A3914, A4014, A4114, A4214, A4314

TYPE A - VARIANT 1 (with study room + balcony)

TOTAL SALEABLE AREA

SUITE = 609.99 SQ.FT. BALCONY = 64.58 SQ.FT. TOTAL = 674.57 SQ.FT.



List of unit numbers with this unit plan:

VIEWS

Community View, Amenity View

A514, A614, A714, A814, A914, A1014, A1114, A1214, A1314, A1414, A1514, A1614, A1714, A1814, A1914, A2014, A2114, A2214, A2314, A2414

Community View

A2714, A2814, A2914, A3014, A3114, A3214, A3314, A3414, A3514, A3614, A3714, A3814, A3914, A4014, A4114, A4214, A4314

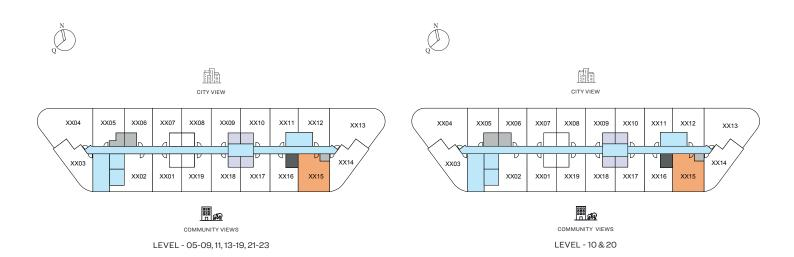


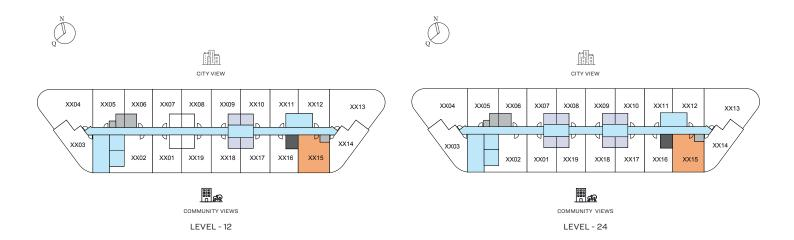
TYPE B (with powder room, study room + balcony)

TOTAL SALEABLE AREA

SUITE = 561.12 SQ.FT. BALCONY = 54.36 SQ.FT. TOTAL = 615.48 SQ.FT.







List of unit numbers with this unit plan:

VIEWS

Community View

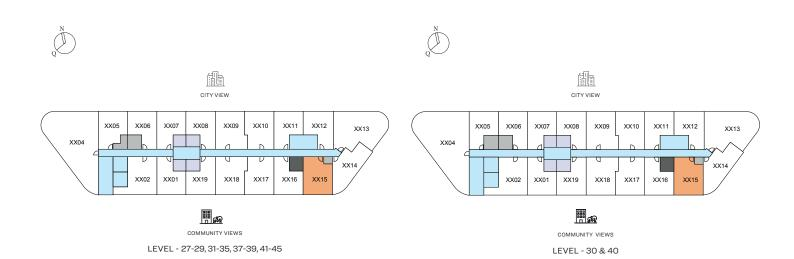
A515, A615, A715, A815, A915, A1015, A1115, A1215, A1315, A1415, A1515, A1615, A1715, A1815, A1915, A2015, A2115, A2215, A2315, A2415, A2715, A2815, A2915, A3015, A3115, A3215, A3315, A3415, A3515, A3615, A3715, A3815, A3915, A4015, A4115, A4215, A4315

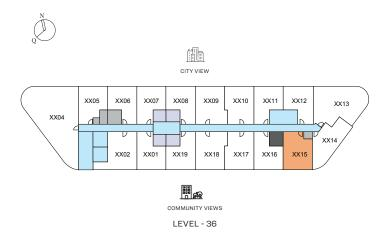
TYPE B (with powder room, study room + balcony)

TOTAL SALEABLE AREA

SUITE = 561.12 SQ.FT. BALCONY = 54.36 SQ.FT. TOTAL = 615.48 SQ.FT.







List of unit numbers with this unit plan:

VIEWS

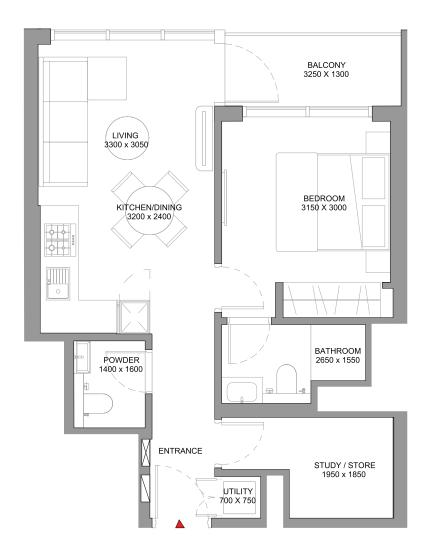
Community View

A515, A615, A715, A815, A915, A1015, A1115, A1215, A1315, A1415, A1515, A1615, A1715, A1815, A1915, A2015, A2115, A2215, A2315, A2415, A2715, A2815, A2915, A3015, A3115, A3215, A3315, A3415, A3515, A3615, A3715, A3815, A3915, A4015, A4115, A4215, A4315

TYPE B (with powder room, study room + balcony)

TOTAL SALEABLE AREA

SUITE = 561.12 SQ.FT. BALCONY = 54.36 SQ.FT. TOTAL = 615.48 SQ.FT.





List of unit numbers with this unit plan:

VIEWS

Community View

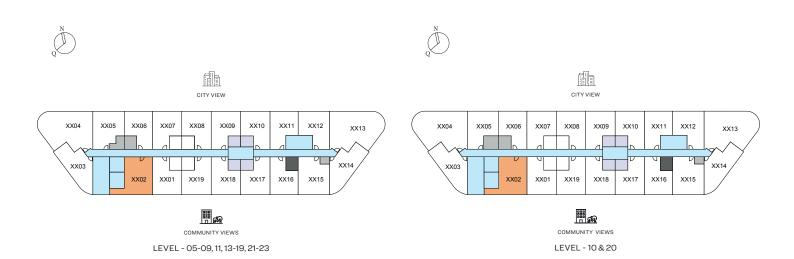
A515, A615, A715, A815, A915, A1015, A1115, A1215, A1315, A1415, A1515, A1615, A1715, A1815, A1915, A2015, A2115, A2215, A2315, A2415, A2715, A2815, A2915, A3015, A3115, A3215, A3315, A3415, A3515, A3615, A3715, A3815, A3915, A4015, A4115, A4215, A4315

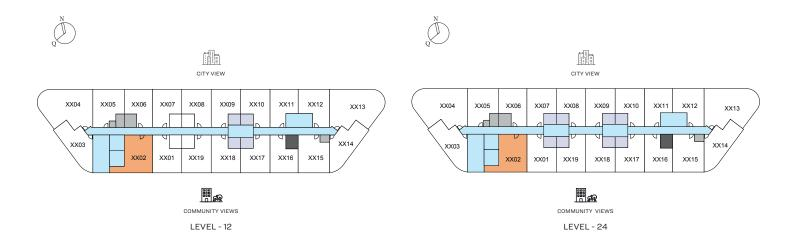
TYPE C (with powder room, study room + balcony)

TOTAL SALEABLE AREA

SUITE = 599.87 SQ.FT. BALCONY = 100.32 SQ.FT. TOTAL = 700.19 SQ.FT.







List of unit numbers with this unit plan:

VIEWS

Community View

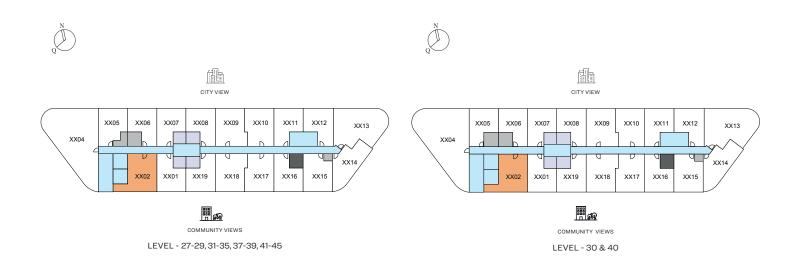
A502, A602, A702, A802, A902, A1002, A1102, A1202, A1302, A1402, A1502, A1602, A1702, A1802, A1902, A2002, A2102, A2202, A2302, A2402, A2702, A2802, A2902, A3002, A3102, A3202, A3302, A3402, A3502, A3602, A3702, A3802, A3902, A4002, A4102, A4202, A4302

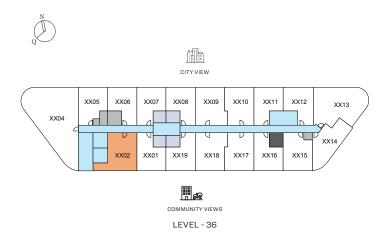
TYPE C (with powder room, study room + balcony)

TOTAL SALEABLE AREA

SUITE = 599.87 SQ.FT. BALCONY = 100.32 SQ.FT. TOTAL = 700.19 SQ.FT.







List of unit numbers with this unit plan:

VIEWS

Community View

A502, A602, A702, A802, A902, A1002, A1102, A1202, A1302, A1402, A1502, A1602, A1702, A1802, A1902, A2002, A2102, A2202, A2302, A2402, A2702, A2802, A2902, A3002, A3102, A3202, A3302, A3402, A3502, A3602, A3702, A3802, A3902, A4002, A4102, A4202, A4302

TYPE C (with powder room, study room + balcony)

TOTAL SALEABLE AREA

SUITE = 599.87 SQ.FT. BALCONY = 100.32 SQ.FT. TOTAL = 700.19 SQ.FT.





List of unit numbers with this unit plan:

VIEWS

Community View

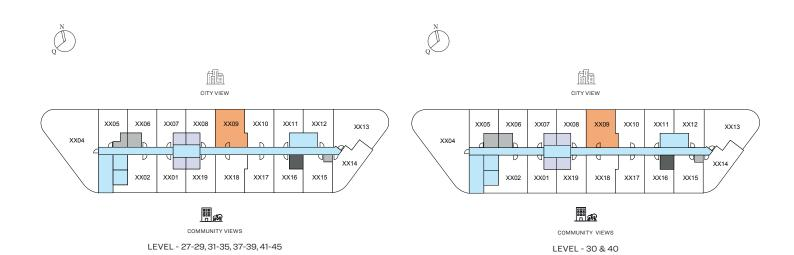
A502, A602, A702, A802, A902, A1002, A1102, A1202, A1302, A1402, A1502, A1602, A1702, A1802, A1902, A2002, A2102, A2202, A2302, A2402, A2702, A2802, A2902, A3002, A3102, A3202, A3302, A3402, A3502, A3602, A3702, A3802, A3902, A4002, A4102, A4202, A4302

TYPE D (with powder room, study room + balcony)

TOTAL SALEABLE AREA

SUITE = 618.6 SQ.FT. BALCONY = 54.36 SQ.FT. TOTAL = 672.96 SQ.FT.







List of unit numbers with this unit plan:

VIEWS

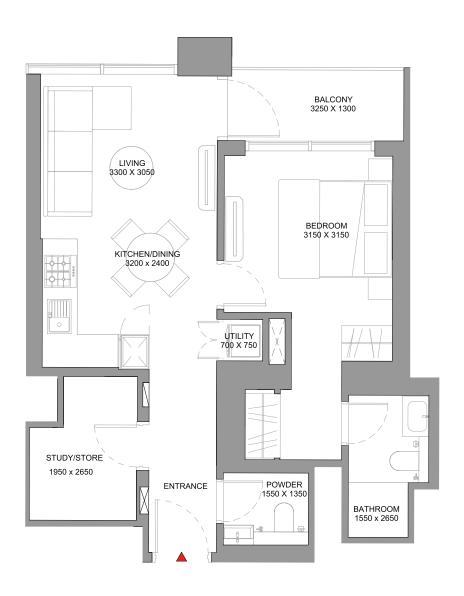
City View

A2709, A2809, A2909, A3009, A3109, A3209, A3309, A3409, A3509, A3609, A3709, A3809, A3909, A4009, A4109, A4209, A4309

TYPE D (with powder room, study room + balcony)

TOTAL SALEABLE AREA

SUITE = 618.6 SQ.FT. BALCONY = 54.36 SQ.FT. TOTAL = 672.96 SQ.FT.





List of unit numbers with this unit plan:

VIEWS

City View

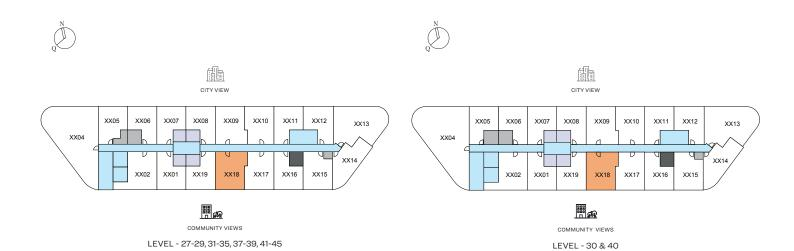
A2709, A2809, A2909, A3009, A3109, A3209, A3309, A3409, A3509, A3609, A3709, A3809, A3909, A4009, A4109, A4209, A4309

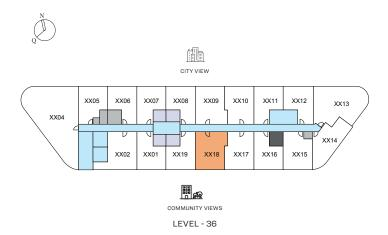
TYPE D - VARIANT 1 (powder room, study room + balcony)

TOTAL SALEABLE AREA

SUITE = 618.6 SQ.FT. BALCONY = 54.36 SQ.FT. TOTAL = 672.96 SQ.FT.

UNIT





List of unit numbers with this unit plan:

VIEWS

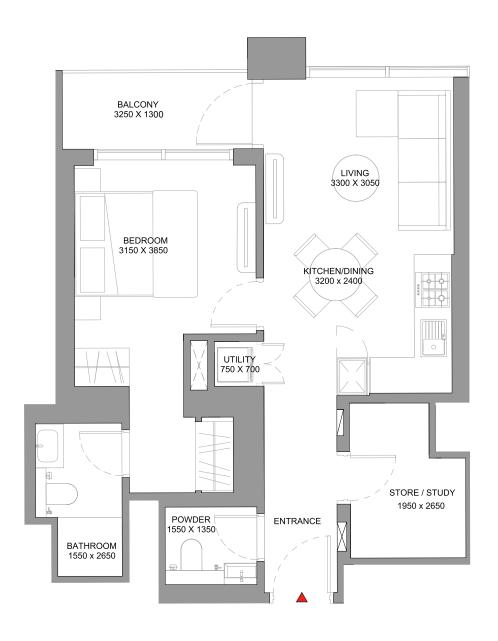
Community View

A2718, A2818, A2918, A3018, A3118, A3218, A3318, A3418, A3518, A3618, A3718, A3818, A3918, A4018, A4118, A4218, A4318

TYPE D - VARIANT 1 (powder room, study room + balcony)

TOTAL SALEABLE AREA

SUITE = 618.6 SQ.FT. BALCONY = 54.36 SQ.FT. TOTAL = 672.96 SQ.FT.





List of unit numbers with this unit plan:

VIEWS

Community View

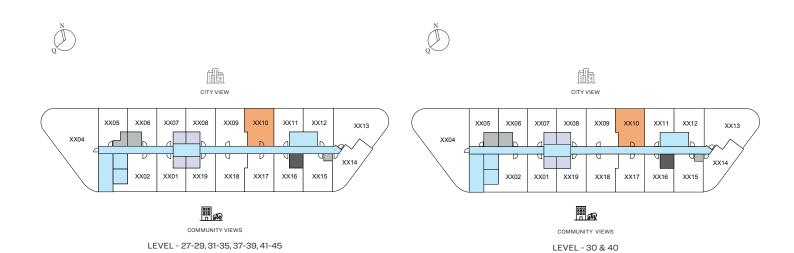
A2718, A2818, A2918, A3018, A3118, A3218, A3318, A3418, A3518, A3618, A3718, A3818, A3918, A4018, A4118, A4218, A4318

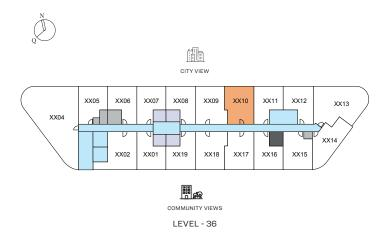
TYPE E (study room + balcony)

TOTAL SALEABLE AREA

SUITE = 583.19 SQ.FT. BALCONY = 54.36 SQ.FT. TOTAL = 637.55 SQ.FT.







List of unit numbers with this unit plan:

VIEWS

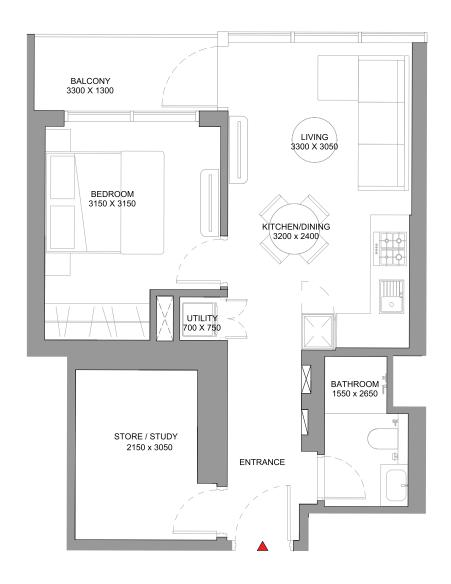
City View

A2710, A2810, A2910, A3010, A3110, A3210, A3310, A3410, A3510, A3610, A3710, A3810, A3910, A4010, A4110, A4210, A4310

TYPE E (study room + balcony)

TOTAL SALEABLE AREA

SUITE = 583.19 SQ.FT. BALCONY = 54.36 SQ.FT. TOTAL = 637.55 SQ.FT.





List of unit numbers with this unit plan:

VIEWS

City View

A2710, A2810, A2910, A3010, A3110, A3210, A3310, A3410, A3510, A3610, A3710, A3810, A3910, A4010, A4110, A4210, A4310, A3610, A3610,

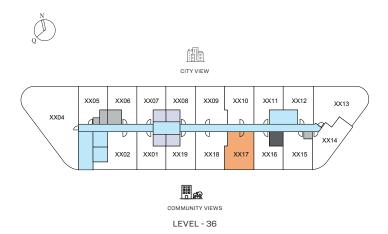
TYPE E - VARIANT 1 (study room + balcony)

TOTAL SALEABLE AREA

SUITE = 583.08 SQ.FT. BALCONY = 54.36 SQ.FT. TOTAL = 637.44 SQ.FT.







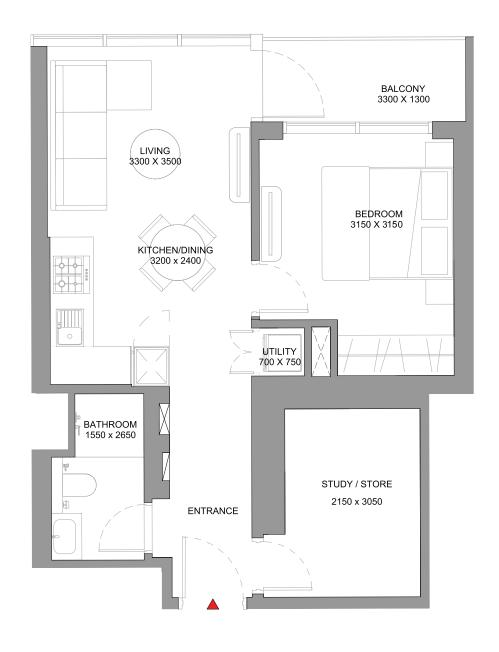
List of unit numbers with this unit plan:

VIEWS

Community View

A2717, A2817, A2917, A3017, A3117, A3217, A3317, A3417, A3517, A3617, A3717, A3817, A3917, A4017, A4117, A4217, A4317

TYPE E - VARIANT 1 (study room + balcony)





List of unit numbers with this unit plan:

VIEWS

Community View

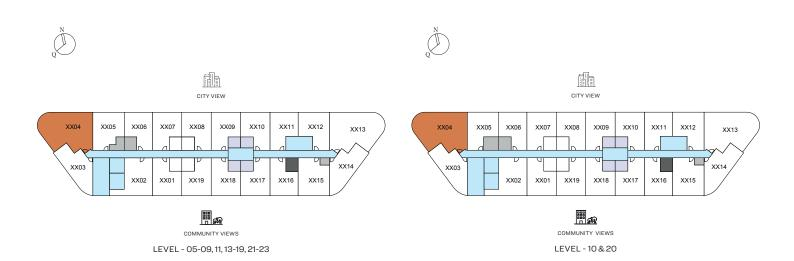
A2717, A2817, A2917, A3017, A3117, A3217, A3317, A3417, A3517, A3617, A3717, A3817, A3917, A4017, A4117, A4217, A4317

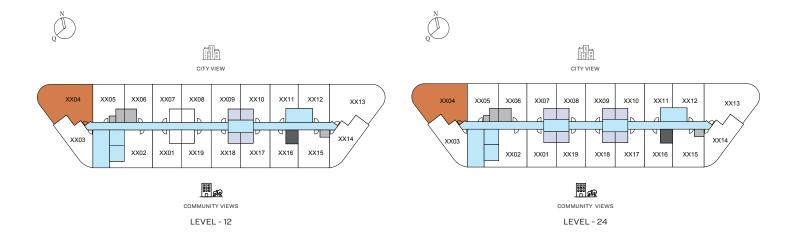
TYPE A (with shared powder room + balcony)

TOTAL SALEABLE AREA

SUITE = 899.65 SQ.FT. BALCONY = 224.75 SQ.FT. TOTAL = 1124.4 SQ.FT.







List of unit numbers with this unit plan:

VIEWS

Community View A504, A604, A704, A804, A904

Sports City, City View (180 degree views)

A1004, A1104, A1204, A1304, A1404, A1504, A1604, A1704, A1804, A1904, A2004, A2104, A2204, A2304, A2404

TYPE A (with shared powder room + balcony)

TOTAL SALEABLE AREA

SUITE = 899.65 SQ.FT. BALCONY = 224.75 SQ.FT. TOTAL = 1124.4 SQ.FT.



List of unit numbers with this unit plan:

VIEWS

Community View A504, A604, A704, A804, A904

Sports City, City View (180 degree views)

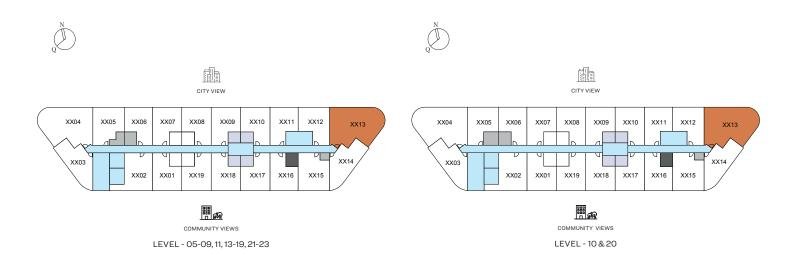
A1004, A1104, A1204, A1304, A1404, A1504, A1604, A1704, A1804, A1904, A2004, A2104, A2204, A2304, A2404

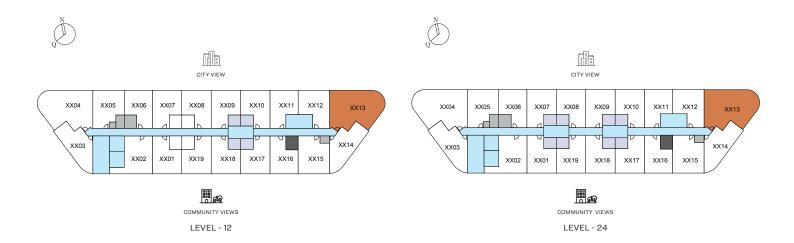
TYPE A - VARIANT 1 (with shared powder room + balcony)

TOTAL SALEABLE AREA

SUITE = 900.19 SQ.FT. BALCONY = 225.07 SQ.FT. TOTAL = 1125.26 SQ.FT.

UNIT





List of unit numbers with this unit plan:

VIEWS

Community View, Amenity View A513, A613, A713, A813, A913

Villa Community, City View, Community View, Amenity View
A1013, A1113, A1213, A1313, A1413, A1513, A1613, A1713, A1813, A1913, A2013, A2113, A2213, A2313, A2413

Villa Community, City View, Community View

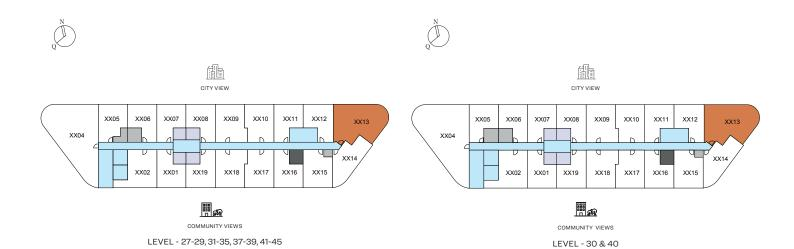
A2713, A2813, A2913, A3013, A3113, A3213, A3313, A3413, A3513, A3613, A3713, A3813, A3913, A4013, A4113, A4213, A4313

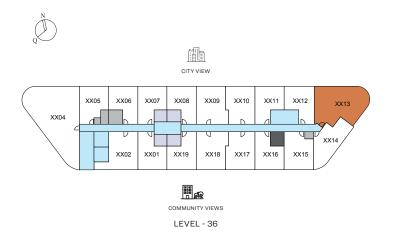
TYPE A - VARIANT 1 (with shared powder room + balcony)

TOTAL SALEABLE AREA

SUITE = 900.19 SQ.FT. BALCONY = 225.07 SQ.FT. TOTAL = 1125.26 SQ.FT.

UNIT





List of unit numbers with this unit plan:

VIEWS

Community View, Amenity View A513, A613, A713, A813, A913

Villa Community, City View, Community View, Amenity View
A1013, A1113, A1213, A1313, A1413, A1513, A1613, A1713, A1813, A1913, A2013, A2113, A2213, A2313, A2413

Villa Community, City View, Community View

A2713, A2813, A2913, A3013, A3113, A3213, A3313, A3413, A3513, A3613, A3713, A3813, A3913, A4013, A4113, A4213, A4313

TYPE A - VARIANT 1 (with shared powder room + balcony)

TOTAL SALEABLE AREA

SUITE = 900.19 SQ.FT. BALCONY = 225.07 SQ.FT. TOTAL = 1125.26 SQ.FT.



List of unit numbers with this unit plan:

VIEWS

Community View, Amenity View A513, A613, A713, A813, A913

Villa Community, City View, Community View, Amenity View
A1013, A1113, A1213, A1313, A1413, A1513, A1613, A1713, A1813, A1913, A2013, A2113, A2213, A2313, A2413

Villa Community, City View, Community View

A2713, A2813, A2913, A3013, A3113, A3213, A3313, A3413, A3513, A3613, A3713, A3813, A3913, A4013, A4113, A4213, A4313

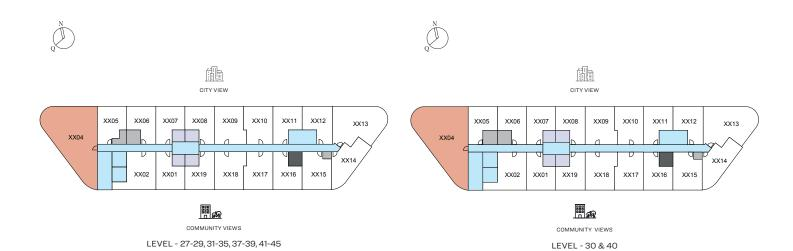


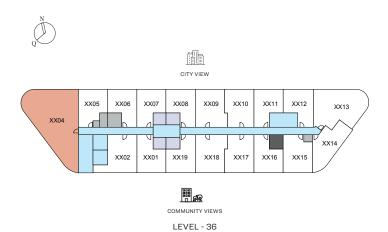
TYPE A (with powder room, maid room + balcony)

TOTAL SALEABLE AREA

SUITE = 1599.62 SQ.FT. BALCONY = 289.23 SQ.FT. TOTAL = 1888.85 SQ.FT.

UNIT





List of unit numbers with this unit plan:

VIEWS

Sports City, City View, Community View (180 degree views)
A2704, A2804, A2904, A3004, A3104, A3204, A3304, A3404, A3504, A3604, A3704, A3804, A3904, A4004, A4104, A4204, A4304

TYPE A (with powder room, maid room + balcony)

TOTAL SALEABLE AREA

SUITE = 1599.62 SQ.FT. BALCONY = 289.23 SQ.FT. TOTAL = 1888.85 SQ.FT.





List of unit numbers with this unit plan:

VIEWS

Sports City, City View, Community View (180 degree views)
A2704, A2804, A2904, A3004, A3104, A3204, A3304, A3404, A3504, A3604, A3704, A3804, A3904, A4004, A4104, A4204, A4304





PRINCIPAL PARTNER TO



SOBHA

ART of THE DETAIL